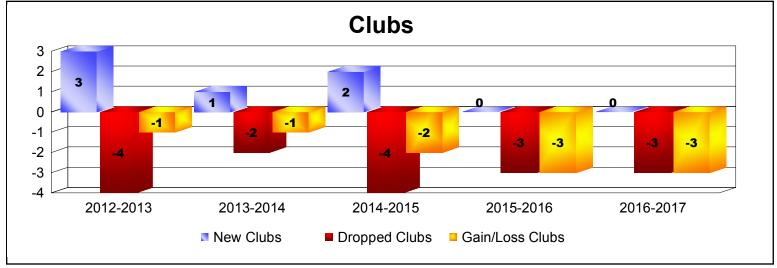
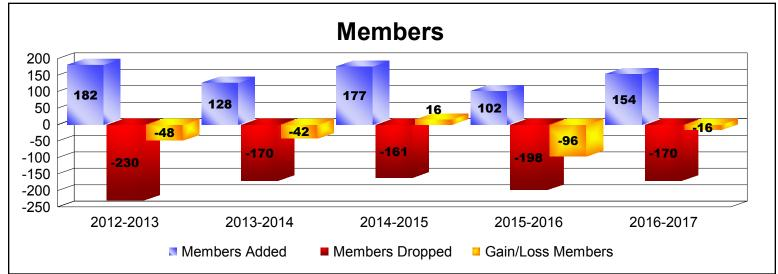
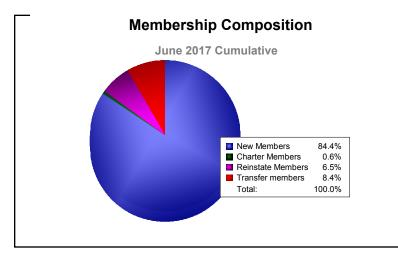
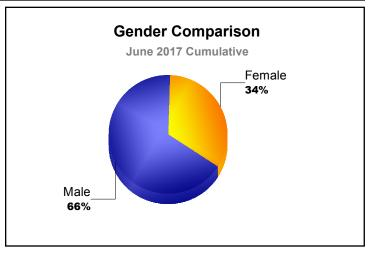
District 7 I As of June 2017 Cumulative

Year	New Clubs	Dropped Clubs	Gain/ Loss Clubs	New Members	Charter Members	Reinstate Members	Transfer Members	Total Member Added	Total Members Dropped	Gain/ Loss Members
2012-2013	3	-4	-1	92	71	4	15	182	-230	-48
2013-2014	1	-2	-1	89	33	2	4	128	-170	-42
2014-2015	2	-4	-2	116	48	3	10	177	-161	16
2015-2016	0	-3	-3	93	0	9	0	102	-198	-96
2016-2017	0	-3	-3	130	1	10	13	154	-170	-16
Average	1	-3	-2	104	31	6	8	149	-186	-37









MBR0065 Page 1 of 1 7/21/2017 12:52:29PM